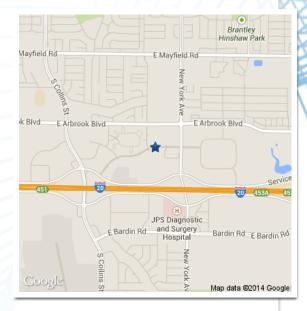
1700 Tech Centre Parkway | Arlington, Texas 76014



#### **Building Features**

- Tilt Wall Construction
- Fully Sprinklered
- 24' Clear Height
- Immediate access to I-20, I-30, and Hwy 360
- Close proximity to DFW Airport
- 123 Car Parks



#### Contact

**Canon Shoults** 

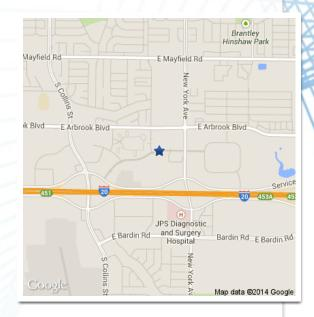
972.280.8328 • cshoults@hldallas.com



1700 Tech Centre Parkway | Suite 17110 | Arlington, Texas 76014



**Features** 



#### Contact

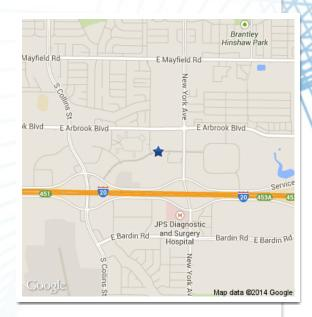
**Canon Shoults** 972.280.8328 • <u>cshoults@hldallas.com</u>



1700 Tech Centre Parkway | Suite 17104 | Arlington, Texas 76014



**Features** 



#### Contact

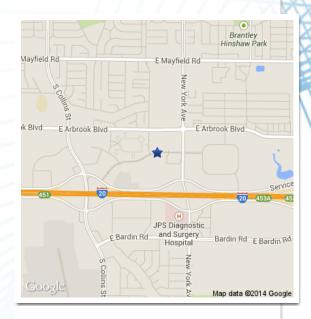
**Canon Shoults** 972.280.8328 • <u>cshoults@hldallas.com</u>



1700 Tech Centre Parkway | Suite 17100 | Arlington, Texas 76014



**Features** 



#### Contact

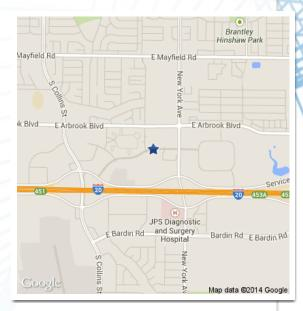
**Canon Shoults** 972.280.8328 • <u>cshoults@hldallas.com</u>



1700 Tech Centre Parkway | Suite 17106 | Arlington, Texas 76014



#### **Features**



### Contact

Canon Shoults
972.280.8328 • cshoults@hldallas.com

